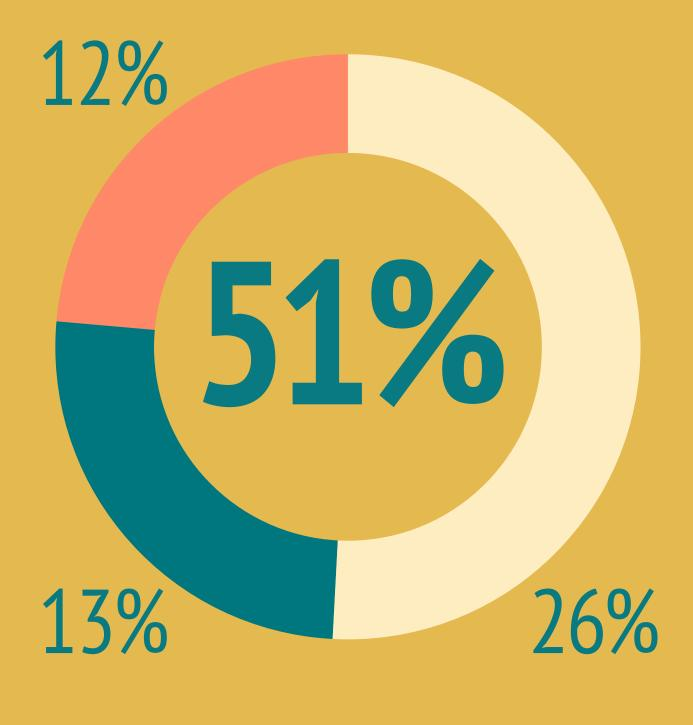
The Data displayed here is based on the European Union Agency for Fundamental Rights (FRA) EU-LGBTI II (2019) Survey Report "A long way to go for LGBTI equality" Published on May 14th 2020





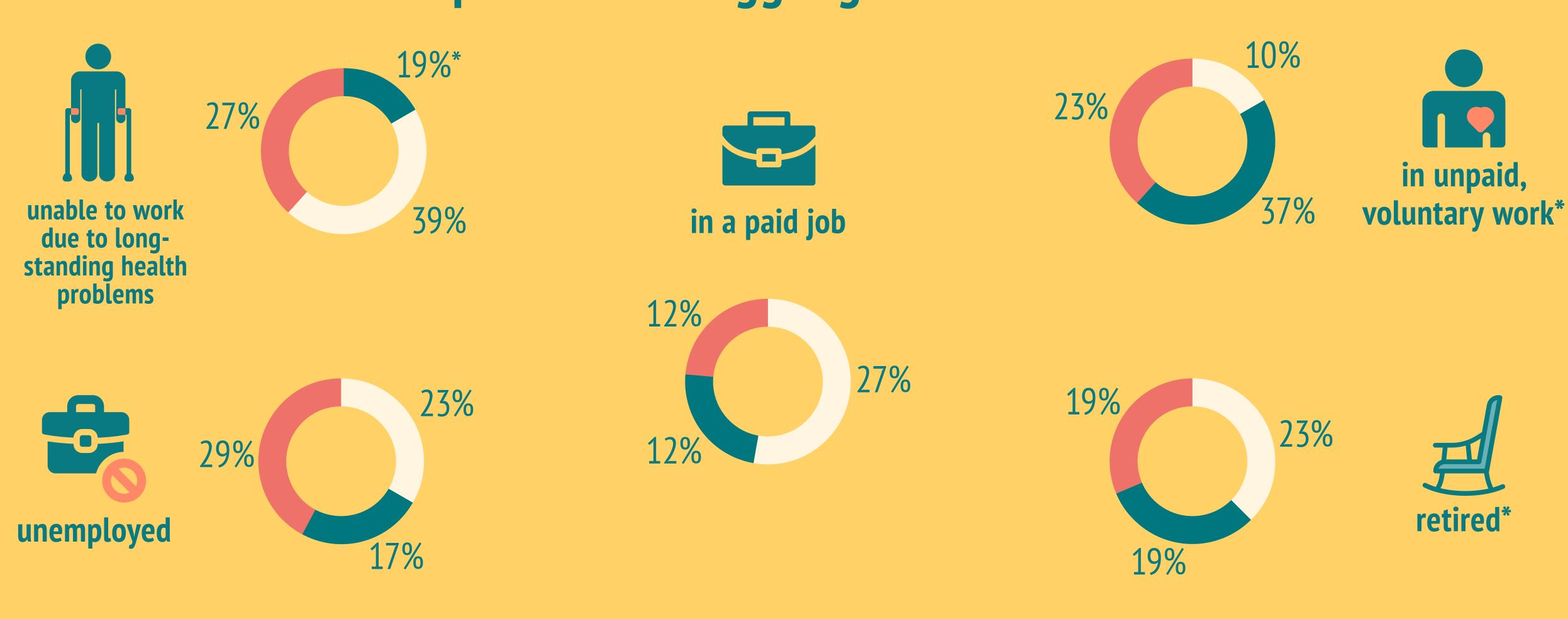
Among all LGBTI respondents, the rate of the ones facing financial difficulties is the highest for intersex, closely followed by trans* respondents



of intersex respondents state that their households total income makes ends meet difficult



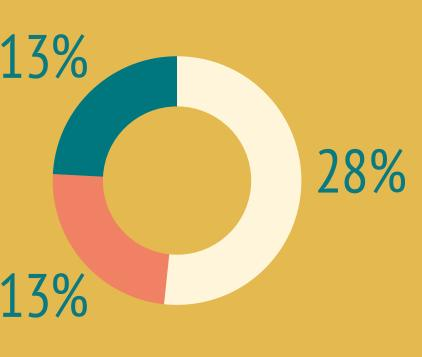
Intersex respondents struggling to make ends meet are:



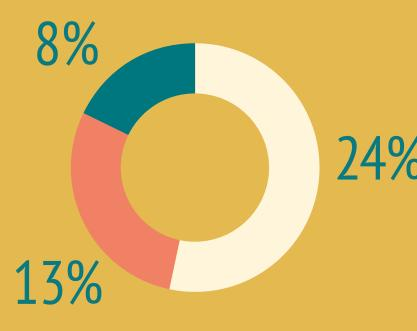
The results marked with an asterisk are based on a small number of responses and are statistically less reliable. Results are flagged if they are based on 20 to 49 unweighted observations in a group total or based on cells with fewer than 20 unweighted observations. (FRA LGBTI Survey Data Explorer)

Intersex respondents struggling to make ends meet have:

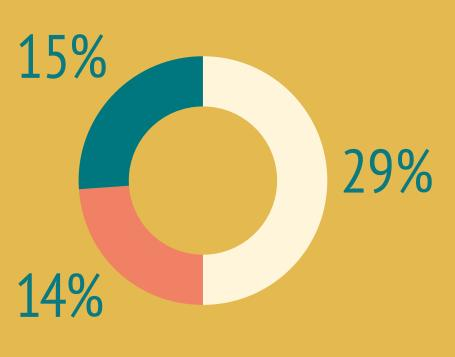












Learn more here



Source: © European Union Agency for Fundamental Rights (FRA) EU-LGBTI II (2019) Survey Report "A long way to go for LGBTI equality"

ISBN 978-92-9474-843-0 doi:10.2811/667747 TK-04-20-044-EN-N

oiieurope.org

intervisibility.eu



A higher (upper secondary or tertiary) education did not make much of a difference for the struggle to making ends meet when compared to those with a lower secondary education or less.